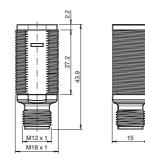


Dimensions





Model Number

GLV18-55/73/120

Retroreflective sensor

with 4-pin, M12 x 1 plastic connector

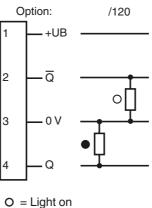
Features

- Efficient Line in a short M18 plastic ٠ housing for standard applications
- 4 LEDs indicator for 360° visibility
- Optimized potentiometer design for a ٠ clear control button layout in the application
- Not sensitive to ambient light, even ٠ with switched energy saving lamps
- Version with front optical face
- DC voltage version •

Product information

The GLV/GLK18 series sensors help improve the efficiency of machines and systems. The design of the M18 plastic housing, the connection technology, and sensor properties are highly standardized. Concentrating on the key sensor requirements has produced a robust and reliable product series for DC and AC/DC voltage systems without any overengineering. The mounting set included in the scope of delivery and the optimized potentiometer design ensure fast assembly and easy configuration.



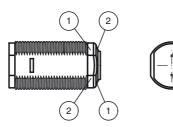








Indicators/operating means



1	Operating display	green
2	Signal display	yellow
4	Emitter	
5	Receiver	

Subject to modifications without notice Pepperl+Fuchs Group www.pepperl-fuchs.com

USA: +1 330 486 0001 fa-info@us.pepperl-fuchs.com

Germany: +49 621 776-4411 fa-info@pepperl-fuchs.com

Copyright Pepperl+Fuchs Singapore: +65 6779 9091 fa-info@sg.pepperl-fuchs.com



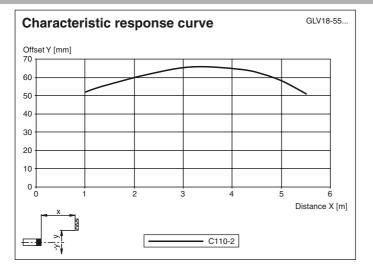
1

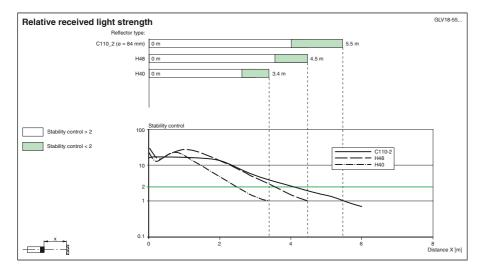
Technical data		Accessories
General specifications		CPZ18B03
Effective detection range	0 4 m	Mounting Bracket with swivel nut
Reflector distance	0.05 4 m	Mounting Dracket with Swiver nut
Threshold detection range	5.5 m	BF 18
Reference target	reflector C110-2	Mounting flange, 18 mm
Light source	LED	
Light type	modulated visible red light , 640 nm	BF 18-F
Diameter of the light spot	approx. 200 mm at 5.5 m	Mounting flange with dead stop, 18 mm
Angle of divergence	approx. 2 °	BF 5-30
Optical face	frontal	Universal mounting bracket for cylindrical
Ambient light limit	30000 Lux	sensors with a diameter of 5 30 mm
Functional safety related parameter		
MTTF _d	920 a	V1-G-2M-PUR
Mission Time (T _M)	20 a	Cable socket, M12, 4-pin, PUR cable
Diagnostic Coverage (DC)	0 %	· · · ·
Indicators/operating means		V1-W-2M-PUR
Operating display	LED green, statically lit Power on	Cable socket, M12, 4-pin, PUR cable
Function display	LED yellow: lights up when receiving the light beam ; flashes when falling short of the stability control; OFF when light beam is interrupted	Other suitable accessories can be found at www.pepperl-fuchs.com
Electrical specifications		
Operating voltage	J _B 10 30 V DC	
No-load supply current	₀ < 20 mA	
Output		
Switching type	light/dark on	
Signal output	2 PNP, complementary, short-circuit protected, open collectors	
Switching voltage	max. 30 V DC	
Switching current	max. 100 mA	
	$J_d \leq 1.5 \text{ V DC}$	
Switching frequency f		
Response time	≤ 1 ms	
Ambient conditions		
Ambient temperature	-25 60 °C (-13 140 °F)	
Storage temperature	-40 70 °C (-40 158 °F)	
Mechanical specifications		
Protection degree	IP67	
Connection	connector M12 x 1, 4-pin	
Material		
Housing	PC	
Optical face	PMMA	
Connector	plastic	
Mass	approx. 10 g	
Compliance with standards and di ves Standard conformity	recti-	
Product standard	EN 60947-5-2:2007 IEC 60947-5-2:2007	
Approvals and certificates		
Protection class	II, rated insulation voltage \leq 250 V AC with pollution degree 1-2 according to IEC 60664-1	
UL approval	cULus Listed, Class 2 Power Source	
CCC approval	Products with a maximum operating voltage of \leq 36 V do not bear a CCC marking because they do not require approval.	-

Copyright Pepperl+Fuchs Singapore: +65 6779 9091 fa-info@sg.pepperl-fuchs.com



Curves/Diagrams





Release date: 2012-06-01 13:14 Date of issue: 2012-06-21 188559_eng.xml

Subject to modifications without notice

Pepperl+Fuchs Group USA www.pepperl-fuchs.com fa-info@

