







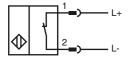
## **Model Number**

NJ1,5-18GM-N-D-V1

## **Features**

- 1.5 mm embeddable
- Compression proof up to 350 bar, dynamic on active surface
- Usable up to SIL2 acc. to IEC 61508

# Connection



## **Pinout**



Wire colors in accordance with EN 60947-5-6

(brown) BU (blue)

# **Accessories**

Date of issue: 2012-02-17 106344\_eng.xml

16 14:28

2012-02-

Release date:

4-pin, M12 female field-attachable connector

V1-W

4-pin, M12 female field-attachable connector

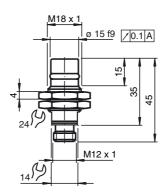
V1-W-N-2M-PUR

Cable socket, M12, 2-pin, NAMUR, PUR cable

V1-G-N-2M-PUR

Cable socket, M12, 2-pin, NAMUR, PUR cable

## **Dimensions**



350 bar (5076.4 psi)

IEC 60947-5-2:2007

## **Technical Data**

General specifications		
Switching element function		NAMUR, NC
Rated operating distance	s <sub>n</sub>	1.5 mm
Installation		embeddable
Output polarity		DC
Assured operating distance	sa	0 1.22 mm
Reduction factor r <sub>Al</sub>		0.4
Reduction factor r <sub>Cu</sub>		0.3

Reduction factor r<sub>304</sub> **Nominal ratings** Nominal voltage

Uo 8.2 V (R<sub>i</sub> approx. 1 kΩ) 0 ... 400 Hz Switching frequency Hysteresis
Current consumption Н typ. % Measuring plate not detected ≥ 3 mA ≤ 1 mA

Measuring plate detected Limit data

Operating pressure

Ambient conditions -25 ... 85 °C (-13 ... 185 °F)

Ambient temperature Mechanical specifications

Device connector M12 x 1 , 4-pin Stainless steel 1.4305 / AISI 303 Connection type Housing material

Sensing face Protection degree Ceramic

**General information** Use in the hazardous area see instruction manuals

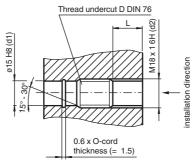
Category

Compliance with standards and directives

Standard conformity EN 60947-5-6:2000 NAMUR IEC 60947-5-6:1999 EN 60947-5-2:2007 Standards

Approvals and certificates

UL approval cULus Listed, General Purpose CSA approval cCSAus Listed, General Purpose



L: recommended installation depth: L ≥ 0.8 x d2

www.pepperl-fuchs.com

#### ATEX 2G

Instruction

#### Device category 2G

Directive conformity Standard conformity

CE symbol

General

Ex-identification

EC-Type Examination Certificate Appropriate type Effective internal capacitance Ci Effective internal inductance L

Highest permissible ambient temperature

Installation, Comissioning

Maintenance

#### Special conditions

Protection from mechanical danger

Electrostatic charging

### Manual electrical apparatus for hazardous areas

for use in hazardous areas with gas, vapour and mist 94/9/EG

EN 60079-0:2006, EN 60079-11:2007 Ignition protection "Intrinsic safety"
Use is restricted to the following stated conditions **C**€0102

⟨Ex⟩ II 2G Ex ia IIC T6

PTB 00 ATEX 2048 X

NJ1,5-18GM-N-D..

≤ 50 nF; a cable length of 10 m is considered.

 $\leq 60~\mu H$  ; a cable length of 10 m is considered.

The apparatus has to be operated according to the appropriate data in the data sheet and in this instruction manual. The EC-Type Examination Certificate has to be observed. The special conditions must be adhered to!

Directive 94/9/EG and hence also EC-Type Examination Certificates apply in general only to the use of electrical apparatus under atmospheric conditions

The use in ambient temperatures of > 60 °C was tested with regard to hot surfaces by the mentioned certification authority.

If the equipment is not used under atmospheric conditions, a reduction of the permissible minimum ignition energies may have to be taken into consideration.

The temperature ranges, according to temperature class, are given in the EC-Type Examination Certificate

Laws and/or regulations and standards governing the use or intended usage goal must be observed. The intrinsic safety is only assured in connection with an appropriate related apparatus and according to the proof of intrinsic safety.

No changes can be made to apparatus, which are operated in hazardous areas. Repairs to these apparatus are not possible.

When used in the temperature range below -20 °C the sensor should be protected from knocks by the provision of an additional housing.

Electrostatic charges must be avoided on the mechanical housing components. Dangerous electrostatic charges on the mechanical housing components can be avoided by incorporating these in the equipotential bonding.

### ATEX 1D

Instruction

### Device category 1D

Directive conformity Standard conformity

CE symbol

Ex-identification

EC-Type Examination Certificate
Appropriate type

Effective internal capacitance  $C_i$ Effective internal inductance  $L_i$ 

General

Maximum housing surface temperature

Installation, Comissioning

Maintenance

### **Special conditions**

Electrostatic charging

#### Manual electrical apparatus for hazardous areas

for use in hazardous areas with combustible dust

IEC 61241-11:2002: draft; prEN61241-0:2002 type of protection intrinsic safety "iD" Use is restricted to the following stated conditions **C €**0102

⟨Ex⟩ II 1D Ex iaD 20 T 108 °C (226.4 °F)

The Ex-significant identification is on the enclosed adhesive label

7FI M 03 ATEX 0128 X

NJ1,5-18GM-N-D..

≤ 50 nF; a cable length of 10 m is considered.

 $\leq 60~\mu H$  ; a cable length of 10 m is considered.

The apparatus has to be operated according to the appropriate data in the data sheet and in this instruction manual.

The EC-Type Examination Certificate has to be observed.

The special conditions must be adhered to!

The maximum surface temperature of the housing is given in the EC-Type Examination Certificate.

Laws and/or regulations and standards governing the use or intended usage goal must be observed.

The intrinsic safety is only assured in connection with an appropriate related apparatus and according to the proof of intrinsic safety.

The associated apparatus must satisfy at least the requirements of category ia IIB or iaD. Because of the possibility of the danger of ignition, which can arise due to faults and/or transient currents in the equipotential bonding system, galvanic isolation in the power supply and signal circuits is preferable. Associated apparatus without electrical isolation must only be used if the appropriate requirements of IEC 60079-14 are met. The intrinsically safe circuit has to be protected against influences due to lightning.

The adhesive label provided must be affixed in the immediate vicinity of the sensor! The surface to which the label is applied must be clean, flat and free from grease! The affixed adhesive label must be readable and durable, taking account of the possibility of chemical corrosion!

When used in the isolating wall between Zone 20 and Zone 21 or Zone 21 und Zone 22 the sensor must not be exposed to any mechanical danger and must be sealed in such a way, that the protective function of the isolating wall is not impaired. The applicable directives and standards must be observed.

No changes can be made to apparatus, which are operated in hazardous areas. Repairs to these apparatus are not possible.

Electrostatic charges must be avoided on the mechanical housing components. Dangerous electrostatic charges on the mechanical housing components can be avoided by incorporating these in the equipotential bonding.

www.pepperl-fuchs.com